

Mutina

Brac ^{by} Nathalie Du Pasquier

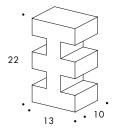




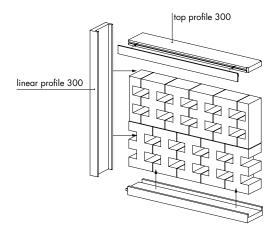
Argilla, Bianco

General information

collection	Brac
design	Nathalie Du Pasquier, 2019
production	Artisanal
material	Extruded terracotta
thickness	10 cm
nominal sizes	13x22x10 cm
specification	Artisanal extruded partition elements, 10cm thick. 5 colours: Argilla (natural finishing), Bianco, Salvia, Marrone, Nero (glossy painted finishing) 3 different laying patterns are possible (see attached document). This product is suitable for both residential and commercial areas, to be installed in walls with height of 4mt. These elements must in any case comply with the technical standards of construction regulation, applicable in the country where they are installed. For the Italian national territory, in particular, they should comply with standard NTC 2018 DECRETO MIN 27/01. In order to achieve an optimal aesthetic outcome we advise to install BRAC using our wooden profile. The profile is painted and suitable for outdoor use. A top profile with removable sides is provided for ceiling fixing. As complementary pieces Mutina provide the Mutina sealant, EC 1 plus for VOC emissions. For installation process see the installation video available on www.mutina.it for Celosia (soon available for BRAC and anyway same procedure)
	The product is suitable for indoor and outdoor areas complying with UNI EN 772-22 marked "F1-moderate exposure"
patents	Registered design n° 007510870-0041/0044 – date of registration: 14/01/2020
category	UNI 11128/2004



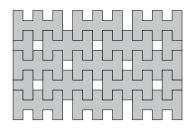
complementary pieces



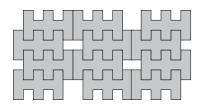
section

To make the installation of these items easier, a Mutina sealant is now available: an organic and eco-friendly sealing material, which is sold separately.

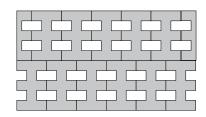
wall anchoring scheme



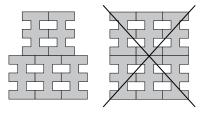
laying scheme 1 42 pcs / sqm



laying scheme 2 42 pcs / sqm



laying scheme 3 35 pcs / sqm



For security reasons only staggered installation is strictly allowed.

Laying and maintenance tips

use	Wall – indoor, outdoor.
installation	For security reasons only staggered installation is strictly allowed.
recommended adhesive	Mutina sealant: solvents-free, eco-friendly organic sealant.
recommended joints	-
recommended fillers	-
cleaning at the end of installation	Avoid drippings during installation. If needed the excess can be removed after the product has dried, using a tool with a sharp edge.
general cleaning (installed tiles)	-
calibers (real size)	13 x 22 x 10 cm with 1-3 mm tolerance (artisanal product)

Colors



3

Bianco







Nero Salvia Marrone